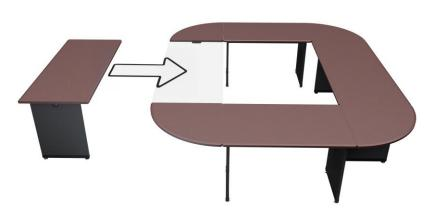
# ModuDesk Series: A Connectable System







#### TABLE COMPONENTS AVAILABLE

See next page for Typical Configuration and Table dimensions.

#### Table Height:

MOD2928-A 10U Rack Table MOD2935-B 10U Rack Table MOD2935-C 1 Person Linear Table MOD2945-D 1 Person Linear Table MOD2945-E 1 Person Linear Table MOD2955-F 1 Person Linear Table MOD2955-G 1 Person Linear Table MOD2965-H 2 Person Linear Table MOD2965-I 2 Person End Table MOD2969-S 1 Person Joint Table MOD2977-T 1 Person Joint Table MOD2966-W 1 Person Joint Table MOD2982-X 2 Person Joint Table MOD2965-00 Dual 10U Rack End Table MOD2965-01 1 Person 10U Rack Desk MOD2956-02 2 Person Joint End Table

Counter Height:

MOD3728-J 10U Rack Table

MOD3735-K 10U Rack Table

MOD3735-L 1 Person Linear Table

MOD3745-M 1 Person Linear Table

MOD3745-N1 Person Linear Table

MOD3755-O 1 Person Linear Table

MOD3755-P 1 Person Linear Table

MOD3765-Q 2 Person Linear Table

MOD3765-R 2 Person End Table

MOD3769-V 1 Person Joint Table

MOD3777-U 1 Person Joint Table

MOD3766-Y 1 Person Joint Table

MOD3782-Z 2 Person Joint Table

Whether it's one table, or several, the **ModuDesk Series** can transform any space utilizing its modular system. The table can be split into two categories, Table Height or Counter Height. From there, each unit can connect to one another. Combining Linear tables is straightforward, but once a Joint Table is added to the mix, the dynamics change, allowing users to create closed or open type shapes. End Tables work by capping together two units that are back-to-back. And Rack Tables introduce server storage into the system that can be used to create anything from a simple console setup to a fully integrated conference table.

#### **Standard Features**

- •x2 Metal base channels with Levelers (Casters are optional)
- •Round grommet on each end
- •Pre-Drilled holes for add-on Modesty Panel
- •Pre-Drilled holes for connector plates
- Scratch resistant Thermowrap top
- •Unless specified otherwise, unit ships flat pack (to be assembled on site, 2 people recommended)
- •All instructions, fasteners and hardware provided for assembly. *Tools not included\**

#### **Optional Component Add-Ons**

- MODU-P(1-4) Modesty Panel (4 lengths)
- MOD-CC Cable Concealing Door (EBT)
- MOD-LS Lower Shelf (EBT)
- MOD-RC Round Corner
- MOD-SC Square Corner
- 50CAS-Easy Maneuvering Casters

See Order Form and Website for more options\*

#### MOD2965-H + MOD3765-Q Drawing



Other finishes are available. Check website.

The information contained in this drawing is the sole property of Audio Visual Furniture International. Any reproduction in part or as a whole without the written permission of Audio Visual Furniture International is prohibited. We can build or modify stock configurations to suit customer specifications. Please contact us to discuss how this service can help meet your needs. Some quantity restrictions may apply. Specification subject to change without notice. Computers, cameras, monitors, etc. are shown to illustrate product usage and are not included unless otherwise noted.


# OTHER AUDIO VISUAL FURNITURE International OTHER CONFIGURATION IDEAS

**Round Triangle** 

Hexagon

## **COMMON CONFIGURATIONS**

## **Pill Shape**



## Square w/ MOD-RC or MOD-SC



## **Sitting or Standing Islands**



## **Auditoreum Style**



#### Server Rack, Linear or Corner



## **Perfect Circle**


190 Don Hillock Drive, Aurora, Ontario L4G 0G9





**Snake** 

**Dual Rack-Console** 



Note: Allow ± 0.5" on all dimensions

# ModuDesk Series: A Connectable System



## **FEATURES**





# ModuDesk Series: A Connectable System



#### **Features**



• Multiple sizes for 10U or 14U rack units

• Multiple Modesty Panel options for each table

# **Optional Add-Ons**

190 Don Hillock Drive, Aurora, Ontario L4G 0G9

Lower Shelf compatible with select tables

Cable concealing door compatible with select tables





